




JR. ARTS & CRAFTS



'23 COMP GUIDE

FREE REGISTRATION:

July 1 - August 15 Find Your Contests Inside! okstatefair.com/competitions/creative-arts



2023 CREATIVE ARTS PROGRAM - JUNIOR ARTS & CRAFTS

MISSION STATEMENT

OKLAHOMA

STATE FAIR


Oklahoma State Fair, Inc. is a 501(c)(3) not-for-profit corporation that serves the people of Oklahoma and is dedicated to continuing the organization's heritage of education, entertainment, and economic development through the operation of the OKC Fairgrounds and the annual Oklahoma State Fair.

Real of the second seco

TAKE IN WEEKENDS: EVERYTHING BUT COOKING - AUG. 26 - 27 (JUDGING ON THE 28)

COOKING - SEPT. 9 - 10

TABLE DECORATING CONTEST - THE PLACE TO BEIN '23! (PG. 18)



2023 Creative Arts Program Jr. Arts Competition Guide

Table of Contents

Click on each contest to get more information!



Oklahoma State Fair Mission StatementP	g. 2
What's NewP	g. 3
Calendar of EventsP	g. 5
Social Media InfoP	g. 6
Creative Arts Drop-Off, Pick Up & Directions P	g. 7
Entry Info & Department RegulationsP	g. 8
Jr. Arts Guidelines & Awards P	g. 9

JR. ARTS DIVISIONS:

2nd Grade & Younger (3630)	Pg. 10
3rd - 6th Grades (3631)	Pg. 11
7th - 9th Grades (3632)	Pg. 12
10th - 12th Grades (3633)	Pg. 13
Camp Fire & Girl Scouts (3634)	Pg. 14
Kids Helping Kids -	
Jr. Infant Crisis Center Contest (3635)	Pg. 15
Youth Fine Arts (3636)	Pg. 16
Trash 2 Treasure: Recycled Crafts (3637)	Pg. 16

LIVE: Best Dressed Pumpkin Contest (3640)Pg. 17
LIVE: Jr. Table Decorating Contest (3641) Pg. 18
LIVE: Shawnee Mills' Pancake, Flapjack & Griddle Cakes Contest (3642) Pg. 19
LIVE: Kids' Cookie Contest (3634)Pg. 20
LIVE: Voice of the Fair - Poetry Contest (3525)Pg. 20
LIVE: Grilled Cheese Championships (3613) Pg. 21
Recipe TemplatePg. 22 - 23

STAFF CONTACTS

Helen Mehler Superintendent hmvol@yahoo.com 405-282-7968 Morgan Chappell Creative Programs Manager CreativePrograms@okstatefair.com 405-948-6731



2023 Creative Arts Quick Reference Guide

Creative Arts registrations must be submitted online. Starting July 1, <u>CLICK HERE</u> to register.

Competition Guides Posted Online:	Thursday, June 1
Registration:	Saturday, July 1, 9 a.m Tuesday, August 15
Deliver Exhibits:	Saturday, August 26, 10 a.m 4 p.m. Sunday, August 27, 11 a.m 4 p.m.
Pick Up Exhibits:	Monday, September 25, 2 - 7 p.m. Tuesday, September 26, 9 a.m 2 p.m.

Creative Arts Calendar of Events

Schedule for free registration: July 1 at 9 a.m. through August 15

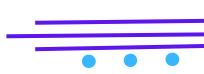
FREE REGISTRATION MUST BE DONE ONLINE. If you do not have computer access, please go to your local library or contact your local OSU Cooperative Extension Services.

Late registration: We will no longer accept late registration, but we will have on-site registration during take-in.

On-site registration: August 26, from 10 a.m. to 4 p.m. and August 27, from 11 a.m. to 4 p.m. Exhibitors will be charged a \$12 fee per exhibitor (not per entry). <u>Credit or Debit cards will only be accepted.</u>

Highlighted Below Are 2023 Date Changes. Please be aware.

CALENDAR



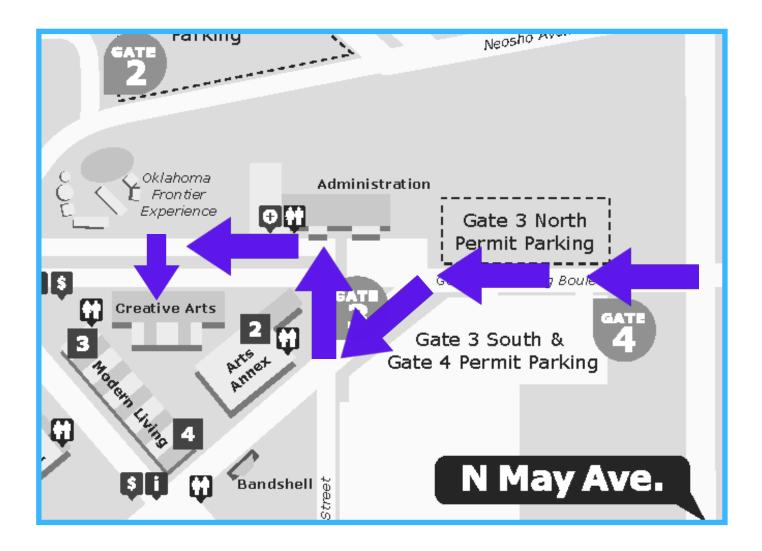
June 1	New competition guides posted online.
July 1	Online registration opens at 9 a.m.
August 15	Entry deadline for the Oklahoma State Fair Creative Arts competitions and contests. Free registrations must be received online by August 15.
August 16	We will no longer accept late online registrations, but you will be able to register on site during take-in with a fee of \$12. <u>All entries</u> will be turned in on the listed check-in days or the day of the live contest.
August 26	Entry clerks will receive non-cooking items at the Creative Arts Building from 10 a.m. to 4 p.m. Late registration will be available to enter with a \$12 late registration fee done electronically.
August 27	Entry clerks will receive non-cooking items at the Creative Arts Building from 11 a.m. to 4 p.m. Late registration will be available to enter with a \$12 late registration fee done electronically.
August 28 - September 11	All Creative Arts entries judged (excludes live contest entries). This is closed judging. Exhibitors are not permitted to attend. We encourage you to come to the Fair to view results. Judging results will be posted online as soon as they are available, possibly after the end of the State Fair. Do not call or email to ask for results. They cannot be given out prior to posting.
September 9	Entry clerks will receive cooking items at the Creative Arts Building from 10 a.m. to 4 p.m. Late registration will be available to enter with a \$12 late registration fee done electronically.
September 10	Entry clerks will receive cooking items at the Creative Arts Building from 11 a.m. to 4 p.m. Late registration will be available to enter with a \$12 late registration fee done electronically.
September 14	Oklahoma State Fair opens! The Creative Arts Building will host a series of demonstrations, live contests, and special events every day of the Fair.
September 24	Last day of the Oklahoma State Fair.
September 25	Entry clerks will release exhibits upon presentation of claim check at the Creative Arts Building from 2 to 7 p.m.
September 26	Entry clerks will release exhibits upon presentation of claim check at the Creative Arts Building from 9 a.m. to 2 p.m. Items not picked up become property of the Oklahoma State Fair.



We know sometimes it takes all year to create something magical to enter in the Fair, or just a few days! Share your progress with us! Tag the Fair when you share your creations and ribbons by using #okstatefair!



Creative Arts Drop-Off & Pick Up Map & Information



How To Get Here: Pre-Fair

Our physical address is 3100 General Pershing Blvd, OKC, OK 73107.

From I-44 take the NW 10th St. eastbound exit and follow until NW 10th St. and May Ave. (2nd light). Turn right onto May Ave. Proceed to Gate 3 (1st light) and drive towards the gate. You will then enter the OKC Fairgrounds and make your way to the Creative Arts Building.

Drop-Off Information

Drop-off is Saturday, August 26 from 10 a.m. - 4 p.m. and Sunday, August 27 from 11 a.m. - 4 p.m, for noncooking items. Saturday, September 9 from 10 a.m. - 4 p.m. and Sunday, September 10 from 11 a.m. - 4 p.m, for cooking items. At check-in you will be given a claim check tag. PLEASE SAVE THESE as they are what you will need to pick up your item(s).

Pick Up Information

Pick Up is Monday, September 25 from 2 - 7 p.m. and Tuesday, September 26 from 9 a.m. - 2 p.m. Please remember to bring your claim check tag as this is how you reclaim your pieces.

CREATIVE ARTS RULES AND REGULATIONS

ENTRY INFORMATION

Who Can Enter? ONLY OKLAHOMA RESIDENTS may enter our contests. Exhibitors entering must be amateurs unless an Open (expert) Division is offered.

Who is considered an Amateur? Someone who earns less than 10% of their income from this skill. If you have taught this craft before, or currently teach, you are not considered an Amateur, but may enter in an open class, if available.

Are there any size limitations? Furniture may be no larger than 40" in any direction. All other exhibits are limited to 30" in any direction.

How many exhibits can be entered? ONE ENTRY PER CLASS (unless otherwise stated.) There is no limit on the total number of entries. Photography is the exception with 12 total entries allowed per exhibitor. All entries must have been completed since the final day of the previous Oklahoma State Fair.

What is the cost to enter? CREATIVE ARTS ENTRIES ARE FREE if registered by August 15. (Only the wine contest requires an entry fee.)

May I mail in my exhibit? No.

Do I need to pre-register for live contests? Yes. You cannot register the day of.

How do I get into the Fair if I am entered in a live contest? ONLY EXHIBITORS receive FREE ENTRY AND PARKING with live contests. Family and friends will need to purchase a ticket to get in the day of the contest. Please check out our pre-sale of tickets starting in July and ending the day before the start of the Fair.

All entries must be the work of the exhibitor and completed since the previous Oklahoma State Fair except as noted.

CREATIVE ARTS DEPARTMENT REGULATIONS

- The Oklahoma State Fair reserves the right to reject any exhibit offered if it is objectionable in any way, if it requires an excessive amount of space, or if the capacity of the department has been reached. Any contest may be cancelled for lack of entries.
- Each item turned in is completed by one person, unless otherwise noted in the competition information.
- Your items will be handled with care, however, Oklahoma State Fair, Inc. is not responsible for items that are damaged while on display during the Fair. Exhibitors MAY NOT supply their own display stands. Only OSF stands will be used for display.
- Each exhibit will be evaluated by qualified individuals and the decision of the judge(s) is final. All cash prizes will be paid from the awards as
 marked by the judges and not from ribbons that may be attached to the exhibits. Judges are instructed not to award cash prizes unless the
 exhibit is deemed worthy of the placing awarded. Premium payouts for the Creative Arts Department will be mailed to exhibitors after the
 close of the Fair.
- Within 90 days from the last day of the 2023 Oklahoma State Fair, it is the responsibility of the Payee to file, in writing, a claim for lost or incorrect awards.
- If it is ascertained that an exhibitor has made any false statement with regards to any article or exhibit, or if any exhibitor attempts to harass
 or interfere with the judge or judges in the performance of their duties, the exhibitor shall be excluded from competition and forfeit all
 premiums.
- Any protest must be made in writing and accompanied by a deposit of \$50, which will be forfeited if protest is not sustained. Said protest
 must state plainly the cause of complaint or appeal and must be filed with the Creative Programs Manager by 5 p.m. on Thursday of the
 closing week of the Fair. Judges will be encouraged to view exhibits after items have been placed on display with names. If they believe that
 an exhibitor is not in the correct skill level, that judge will be encouraged to protest the placement.
- Every effort will be made to display entries in an attractive arrangement; however, items entered for competition will be displayed through 3rd place. Other entries will be displayed only as space is available and at the discretion of the superintendents.

GUIDELINES & AWARDS

GUIDELINES

Register your child by the grade they finished in the previous school year.

NO EXHIBIT MAY EXCEED 30" x 30" x 30"

ALL COOKING ENTRIES (except decorated cakes/cupcakes and pastry type) must be from recipes - no mixes.

Recipes must accompany food entries and be submitted on the recipe template provided at the end of the competition guide.

- **DO NOT** submit food exhibits in storage containers.
- Food items requiring refrigeration WILL NOT be accepted.
- **CANDY** Bring at least 1/2 lb.
- **CAKES** must be on heavy saran or foil-wrapped cardboard with at least 1" margin all the way around the cake.
 - Bundt cake, Angel food, fruitcake and pound cakes do not have to be iced.
 - NO cakes accepted in pans.
 - Decorated cakes may be any shape or style and ready for display.
 - · Decorated cakes/cupcakes are judged on appearance only.
- **BREADS** are to be a standard, full-size loaf on heavy saran or foil-wrapped cardboard.
- JAMS and JELLIES are to be sealed in regulation pint or other regulation jelly jar with no paraffin.
- **JEWELRY** or **BEADWORK** Attach your item to 6" x 7" white poster board with tape, pins, paperclips or brads then slip the exhibit inside a zip-closed plastic baggie.

AWARDS

(Divisions 3630, 3631, 3632, 3633)

1st place in ea. class will receive \$3; 2nd place in ea. class will receive \$2. Ribbons will be awarded through 10th place in ea. class.

A Best of Show will be awarded in each area in each age group. An overall Grand Champion will be awarded in each area.

BEST OF SHOW, Cooking (Each Division)	Rosette
BEST OF SHOW, Needlework (Each Division)	Rosette
BEST OF SHOW, Ceramics (Each Division)	Rosette
BEST OF SHOW, Crafts (Each Division)	Rosette
GRAND CHAMPION (Each Area)	Rosette

AWARDS

(Divisions 3636, 3637)

1st place in ea. class will receive \$3; 2nd place in ea. class will receive \$2. Ribbons will be awarded through 10th place in ea. class.

A Best of Show will be awarded in each area in each age group.

BEST OF SHOW (Each Division).....Rosette

2ND GRADE & AND YOUNGER

Division 3630

COOKING

- 01. Cake any decorated, not to exceed 20" in diameter
- 02. Cake 2 layers or more
- 03. Breads, biscuits or rolls
- 04. Cupcakes decorated (submit 6)
- 05. Brownies (submit 6)

- 06. Cookies baked (submit 6 9)
- 07. Cookies no-bake (submit 6 9)
- 08. Cookies not listed (submit 6 9)
- 09. Baked item not listed
- 10. Fudge (submit 1/2 lb)
- 11. Candy not listed (submit 1/2 lb)

- NEEDLEWORK
- 12. Embroidery, cross-stitch or needlepoint
- 13. Crocheted or knitted item
- 14. Any sewn fleece item
- 15. Latch-hook item

CERAMICS

- 23. Stained bisque (name technique)
- 24. Underglaze (name technique)
- 25. Glaze (name technique)
- 26. Any hand molded, fired piece
- 27. Ceramic item not listed

CRAFTS

- 28. Hand painted plaster or resin piece
- 29. Decoupage
- 30. Any scrapbooking item
- 31. Fabric craft (flowers, etc.)
- 32. Fabric painting
- 33. Paper craft
- 34. Candle making
- 35. Any duct tape item
- 36. Leather craft
- 37. Clay flower pot craft
- 38. String art
- 39. Weaving

- 40. Any no sew fleece project
- 41. Decorative holiday item: Halloween (under 21")
- 42. Decorative holiday item: Christmas (under 21")
- 43. Decorative holiday item: other (under 21")
- 44. Christmas tree ornament: painted
- 45. Christmas tree ornament: unpainted
- 46. Wood craft
- 47. Pinewood derby car

- 48. Handmade toy
- 49. Fashion accessories
- 50. Hand-made paper-mâché, pulp or strip technique
- 51. Collections
- 52. Small home furnishing item
- 53. Yard art/outdoor décor
- 54. Craft item not listed

2023 Oklahoma State Fair

- 16. Stuffed toy
- 17. Pot holder sewn or woven
- 18. Apron or dress
- 19. Doll clothes
- 20. Quilt any design, pattern or size - please specify who quilted
- 21. Pillowcase handmade
- 22. Sewn item not listed

3RD TO 6TH GRADES Division 3631

COOKING

- 01. Cake any decorated, not to exceed 20" in diameter
- 02. Cake 2 layers or more
- 03. Breads, biscuits or rolls
- 04. Fruit pie, homemade crust only
- 05. Yeast or rising breads
- 06. Cupcakes decorated (submit 6)

NEEDLEWORK

- 16. Embroidery, cross-stitch or needlepoint
- 17. Crocheted or knitted item
- 18. Any sewn fleece item
- 19. Latch-hook item
- 20. Stuffed toy
- 21. Pot holder sewn or woven

CERAMICS

- 30. Stained bisque (name technique)
- 31. Underglaze (name technique)
- 32. Glaze (name technique)
- 33. Hand molded, fired clay piece
- 34. Ceramic item not listed

CRAFTS

- 35. Hand painted plaster or resin piece
- 36. Any scrapbooking item
- 37. Decoupage
- 38. Fabric craft (flowers, etc.)
- 39. Fabric painting
- 40. Paper craft
- 41. Candle making
- 42. Any duct tape item
- 43. Leather craft
- 44. Clay flower pot craft
- 45. String art
- 46. Weaving
- 47. Any no sew fleece project
- 48. Decorative holiday item: Halloween (under 21")

- 07. Brownies (submit 6)
- 08. Cookies baked (submit 6-9)
- 09. Cookies no-bake (submit 6-9)
- 10. Cookies not listed (submit 6-9)
- 11. Any baked item not listed
- 12. Fudge (submit 1/2 lb)

- 13. Candy not listed (submit 1/2 lb)
- 14. Jelly May submit two (2) items if they are different flavors
- Jam or preserves May submit two (2) items if they are different flavors

- 22. Fiber felting item
- 23. Pillowcase handmade
- 24. Apron or dress
- 25. Skirt, shorts, slacks or pants
- 26. Patchwork sewing
- 27. Quilt any design, pattern or size - please specify who quilted
- 28. Decorative throw pillow
- 29. Sewn item not listed

- 58. Hand-made paper-mâché, pulp or strip technique
- 59. Basket weaving
- 60. Decorative painting
- 61. Collections
- 62. Small home furnishing item
- 63. Yard art/outdoor décor
- 64. Craft item not listed

- 49. Decorative holiday item: Christmas (under 21")
- 50. Decorative holiday item: other (under 21")
- 51. Christmas tree ornament: painted
- 52. Christmas tree ornament: unpainted
- 53. Wood craft (no kits)
- 54. Woodworking or wood burning item
- 55. Pinewood derby car
- 56. Toy hand-made
- 57. Fashion accessories



COOKING

- 01. Cake any decorated, not to exceed 20" in diameter
- 02. Cake 2 layers or more
- 03. Breads, biscuits or rolls
- 04. Fruit pie, homemade crust only
- 05. Yeast or rising breads
- 06. Cupcakes decorated (submit 6)

NEEDLEWORK

- 16. Embroidery, cross-stitch or needlepoint
- 17. Crocheted or knitted item
- 18. Any sewn fleece item
- 19. Latch-hook item
- 20. Stuffed toy

CERAMICS

- 30. Stained bisque (name technique)
- 31. Underglaze (name technique)
- 32. Glaze (name technique)
- 33. Hand molded, fired clay piece
- 34. Ceramic item not listed

CRAFTS

- 35. Hand painted plaster or resin piece
- 36. Any scrapbooking item
- 37. Decoupage
- 38. Fabric craft (flowers, etc.)
- 39. Fabric painting
- 40. Paper craft
- 41. Candle making
- 42. Any duct tape item
- 43. Leather craft
- 44. Clay flower pot craft
- 45. String art
- 46. Weaving
- 47. Any no sew fleece project
- 48. Decorative holiday item: Halloween (under 21")

- 07. Brownies (submit 6)
- 08. Cookies baked (submit 6-9)
- 09. Cookies no-bake (submit 6-9)
- 10. Cookies not listed (submit 6-9)
- 11. Any baked item not listed
- 12. Fudge (submit 1/2 lb)
- Pot holder sewn or woven
 Fiber felting item
- 23. Pillowcase handmade
- 24. Apron or dress
- 25. Skirt, shorts, slacks or pants

- 13. Candy not listed (submit 1/2 lb)
- 14. Jelly May submit two (2) items if they are different flavors
- Jam or preserves May submit two (2) items if they are different flavors
- 26. Patchwork sewing
- 27. Quilt any design, pattern or size - please specify who quilted
- 28. Decorative throw pillow
- 29. Sewn item not listed

- 49. Decorative holiday item: Christmas (under 21")
- 50. Decorative holiday item: other (under 21")
- 51. Christmas tree ornament: painted
- 52. Christmas tree ornament: unpainted
- 53. Wood craft (no kits)
- 54. Woodworking or wood burning item
- 55. Pinewood derby car
- 56. Toy handmade
- 57. Fashion accessories
- Hand-made paper-mâché, pulp or strip technique

- 59. Basket weaving
- 60. Decorative painting
- 61. Collections
- 62. Small home furinishing item
- 63. Yard art/outdoor décor
- 64. Craft item not listed

10TH TO 12TH GRADES Division 3633

COOKING

- 01. Cake any decorated, not to exceed 20" in diameter
- 02. Cake 2 layers or more, iced
- 03. Cake tube or Bundt
- 04. Fruit pie, homemade crust only
- 05. Fruit and/or nut cakes or breads
- 06. Yeast or rising breads
- 07. Cupcakes decorated (submit 6)
- 08. Brownies (submit 6)

NEEDLEWORK

- 18. Embroidery, cross-stitch or needlepoint
- 19. Crocheted or knitted item
- 20. Any sewn fleece item
- 21. Loomed article
- 22. Pillowcase handmade
- 23. Fiber felting item
- 24. Apron or simple dress
- Suit style or lined dress, jacket or coat

CERAMICS

- 32. Stained bisque (name technique)
- 33. Underglaze (name technique)
- 34. Glaze (name technique)
- 35. Hand designed ceramic piece (name technique)

CRAFTS

- Hand molded piece air or heat dried (name medium)
- 39. Polymer clay art
- 40. Hand painted plaster or resin piece
- 41. Plaster piece (no plaques)
- 42. Decoupage
- 43. Fabric craft (flowers, etc.)
- 44. Fabric painting
- 45. Paper craft
- 46. Candle making
- 47. Metal punch art
- 48. Leather craft
- 49. Clay flower pot craft
- 50. String art
- 51. Weaving

- 09. Cookies oatmeal, chocolate chip or peanut butter (submit 6-9)
- 10. Cookies cut-out (submit 6-9)
- 11. Cookies no-bake (submit 6-9)
- 12. Cookies not listed (submit 6-9)
- Any baked item not listed (if biscuits or hot rolls, submit 3-5)
- 14. Fudge (submit 1/2 lb)

- 15. Candy not listed (submit 1/2 lb)
- 16. Jelly May submit two (2) items if they are different flavors
- Jam or preserves May submit two (2) items if they are different flavors

- 26. Blouse or shirt
- 27. Skirt, shorts, slacks or pants
- 28 Patchwork sewing
- 29. Quilt any design, pattern or size - please specify who quilted
- 30. Decorative throw pillow
- 31. Sewn item not listed
- 36. Hand molded, fired clay piece
- 37. Ceramic item not listed
- 52. Any no sew fleece project
- 53. Decorative holiday item: Halloween (under 21")
- 54. Decorative holiday item: Christmas (under 21")
- 55. Decorative holiday item: other (under 21")
- 56. Christmas tree ornament: painted
- 57. Christmas tree ornament: unpainted
- 58. Wood craft (no kits)
- 59. Woodworking or wood burning item
- 60. Pinewood derby car
- 61. Fashion accessories

- 62. Hand-made paper-mâché, pulp or strip technique
- 63. Beadwork
- 64. Jewelry handmade
- 65. Basket weaving
- 66. Decorative painting
- 67. Collections
- 68. Small home furnishing item
- 69. Yard art/outdoor decor
- 70. Craft item not listed

CAMP FIRE & GIRL SCOUTS Division 3634

Camp Fire and Girl Scouts club/troop exhibits must be set up on Friday, September 8 or Saturday, September 9 by appointment. Please contact the Jr. Arts & Crafts Superintendent Helen Mehler by September 7 to schedule a time. Individual members may deliver exhibits on Friday, September 8 from 10 a.m. - 5 p.m. or Saturday, September 9 from 9 - 11:30 a.m. No exhibits will be accepted after 11:30 a.m.

Regular registration deadlines apply. See pages 2 & 3 of Jr. Arts Competition Guide for registration deadlines. A Camp Fire club or Girl Scout troop may present an activity participated in during the past year, as a club or troop project. Enter with last year's age/program level.

Display Guidelines: Club or Troop displays will be limited to one activity, which may be displayed within a case 48" wide, 12" to 22" deep, and 17" high or free standing on a tri-fold board 18" tall by 48" wide. Any individual member display is to be on a tri-fld board, 18" tall by 48" wide.

Girl Scout Rules: Troop entries must be entered in leader or consultant's name. Mark all entries with troop #, multi-level group # or Juliette, leader or consultant's name, age level & city. All badges, patches, etc. must have been earned by the troop or individual displaying them. mark individual entries with member's name, age level, leader or consultant's name.

Camp Fire Rules: Club entries must be entered in leader's name. Include leader's name, club name, school, grade and program level. Individual member entries must include youth's name, grade and program level. Suggested size for Club flag is 2' x 3' and must have a casing or other means of display.

GIRL SCOUTS

- **Troop Exhibit**
- 01. Daisies
- 02. Brownies
- 03. Juniors
- 04. Cadettes
- 05. Seniors/Ambassadors

Girl Scout - Uniform Vest/Sash Display

- 06. Daisies
- 07. Brownies
- 08. Juniors
- 09. Cadettes
- 10. Seniors/Ambassadors

Girl Scout - Badge/Event Patch *

- 11. Daisies
- 12. Brownies
- 13. Juniors
- 14. Cadettes
- 15. Seniors/Ambassadors

Girl Scout - Journeys Take Action Project Display *

- 16. Daisies
- 17. Brownies
- 18. Junior
- 19. Cadettes
- 20. Seniors/Ambassadors

Girl Scout - Travel Display *

- 21. Daisies
- 22. Brownies
- 23. Juniors
- 24. Cadettes
- 25. Seniors/Ambassadors

Girl Scout - Gold/Silver/Bronze Award *

- 26. Junior/Bronze
- 27. Cadette/Silver
- 28. Seniors & Ambassadors/Gold

CAMP FIRE

- **Club** Exhibit
- 29. Little Stars
- 30. Starflight
- 31. Adventure
- 32. Discovery
- 33. Horizon

Camp Fire - Uniform Display

- 34. Adventure Vests
- 35. Discovery and Horizon Ceremonial Attire

Camp Fire - Club Flags

- 36. Little Stars
- 37. Starflight
- 38. Adventure
- 39. Discovery
- 40. Horizon

CAMP FIRE & GIRL SCOUT - CHAMPIONSHIP AWARD

To be eligible for the Championship Award, each Girl Scout troop or Camp Fire club must have a group display and three or more members with traditional exhibits in the Jr. Arts and Crafts Department. Leaders must submit a list of participating members at the time of the group display. This award will be presented to the troop/club who earns the highest total number of points in the Jr. Arts and Crafts Department. 1st place counts as three (3) points, 2nd place counts as two (2) points, 3rd place counts as one (1) point.

2023 Oklahoma State Fair

Camp Fire - Torch Bearer * 41. Discovery

- 42. Horizon

Camp Fire - Crafts of Nature

- 43. Little Stars
- 44. Starflight
- 45. Adventure
- 46. Discovery
- 47. Horizon

Camp Fire - Progression in Outdoor Action *

Outdoor Action level must be stated: Fire Tender, High Adventure, etc.

- 48. Adventure
- 49. Discovery
- 50. Horizon

Camp Fire - WoHeLo Advocacy Speak Out

Speak out display is limited to one subject. The display must include Advocacy topic of subject

- 51. Sophomore WoHeLo Advocacy
- 52. Junior WoHeLo Advocacy
- 53. Senior WoHeLo Advocacy

* - must be displayed on tri-fold board

KIDS HELPING KIDS -INFANT CRISIS CENTER CONTEST Division 3635

Every year, Creative Arts participants enter beautiful hand-made artwork, crafts and sewn items to be displayed during the Fair. Now, junior artisans have an opportunity to donate their exhibits to an Oklahoma organization that helps children in need.

Infant Crisis Services provides clothing along with life sustaining formula, food and diapers to babies and toddlers in time of crisis, because no baby should go hungry.

Exhibitors may enter up to three items in each class.

All items entered into this division will be displayed together during the annual Oklahoma State Fair. Selected items will then be donated to Infant Crisis Services after the Fair ends.

Award ribbons will be returned to exhibitors at the close of the Fair.

- 01. Fleece item cap/hat or throw/blanket (no larger than 60" x 60")
- 02. Any crocheted or knitted baby item (toys should not have any choking hazards such as loose button eyes, pom poms, etc. and booties should not have extra string/ribbon ties)

AWARDS

Ribbons will be awarded through 10th place in each class. A special charity ribbon will be awarded to each exhibitor.

BEST IN SHOWRosette



Organization Information:

It is hard to imagine anything more stressful than sending your baby to bed hungry, yet it happens every day in central Oklahoma. Infant Crisis Services strives to make a difference in the life of a hungry baby. They provide formula, food, diapers, clothing and other essential items to babies during a very critical stage in a baby's development. Infant Crisis Services also serves as a link to connect families with other helping agencies and programs taht lead to self-sufficiency. They believe each individual should be treated with compassion and respect.

Statistics:

One in four Oklahoma babies go to bed hungry. 85% of brain development occurs during the first 3 years of life. There are close to 38,000 babies and toddlers living in poverty in central Oklahoma. In 2020 - 2021, Infant Crisis Services served more than 21,900 babies and toddlers. In 2020 - 2021, Infant Crisis Services gave away 8,325 bottles with 233,100 bottles of formula and 972,752 diapers.

YOUTH FINE ARTS Division 3636

The finished overall size of artwork including any poster board border of 1" or more, frame or mat is 30" in any direction. All artwork must be ready to hang or mount. For safety, PLEASE REMOVE ALL GLASS from any frame. No art piece should weigh over 5 lbs.

2nd grade & younger

- 01. Glass art
- 02. Mosaic art
- 03. Acrylic paints
- 04. Water based paint
- 05. Pencil graphite
- 06. Pencil colored
- 07. Marker (any type)
- 08. Chalk
- 09. "By the numbers" project
- 10. Crayon
- 11. Sculpture (paper, wire, clay, etc.)
- 12. Finger painting
- 13. Mixed medium
- 14. Miscellaneous art

3rd - 6th grades

- 15. Glass art
- 16. Metal art
- 17. Mosaic art
- 18. Acrylic paints
- 19. Water based paint
- 20. Pencil graphite
- 21. Pencil colored
- 22. Marker (any type)
- 23. Pen and ink
- 24. Oil based paint
- 25. Charcoal
- 26. Pastels
- 27. Chalk
- 28. "By the numbers" project
- 29. Crayon
- 30. Sculpture (paper, wire, clay, etc.)
- 31. Mixed medium
- 32. Miscellaneous art

7th - 9th grades 33. Glass art

- 34. Metal art
- 35. Mosaic art
- 36. Acrylic paints
- 37. Water based paint
- 38. Pencil graphite
- 39 Pencil colored
- 39 Pericii colored
- 40. Marker (any type)
- 41. Charcoal
- 42. Pen and ink
- 43. Oil based paint
- 44. Pastels
- 45. Chalk
- 46. Crayon
- 47. Sculpture (paper, wire, clay, etc.)
- 48. Mixed medium
- 49. Miscellaneous art

10th - 12th grades

- 50. Glass art
- 51. Metal art
- 52. Mosaic art
- 53. Acrylic paints
- 54. Water based paint
- 55. Pencil graphite
- 56. Pencil colored
- 57. Marker (any type)
- 58. Charcoal
- 59. Pen and ink
- 60. Oil based paint
- 61. Pastels
- 62. Chalk
- 63. Cravon
- 64. Sculpture (paper, wire, clay, etc.)
- 65. Mixed Medium
- 66. Miscellaneous art

TRASH 2 TREASURE: RECYCLED CRAFTS Division 3637

- Entries must incorporate recycled items or use existing items in a new way.
- Entries must be at least 50% recycled (unless otherwise stated).
- Items entered in 100% recycled category must be an item transformed into something of a different use (if it started off as pants, it cannot be a pant/short).

Judging criteria:

Percentage of recycled material used - 30%

Creative use of materials - 40%

2023 Oklahoma State Fair

Practicality and durability: submissions are practical and durable - 10% Coolness factor and aesthetics: submissions are unique, interesting, and/or visually pleasing and stimulating - 20%

2nd grade & younger

- 01. Clothing
- 02. Jewelry/accessory
- 03. Usable item
- 04. Decorative item
- 05. 100% recycled
- **3rd 6th grades** 06. Clothing
- 07. Jewelry/accessory
- 08. Usable item
- 09. Decorative item
- 10. 100% recycled

7th - 9th grades

- 11. Clothing
- 12. Jewelry/accessory
- 13. Usable item
- 14. Decorative item
- 15. 100% recycled

10th · 12th grades

- 16. Clothing
- 17. Jewelry/accessory 18. Usable item

Page 16

19. Decorative item

20. 100% recycled



Thursday, September 14, 2023 Check-in: 3:30 - 4 p.m. (NO LATE CHECK-INS) Judging Begins: 4:30 p.m. Location: Creative Arts Building - Lower Bay

Contestants are asked to decorate/carve ARTIFICIAL OR REAL pumpkins for this event. One entry per contestant.

Pumpkins will remain on display for the remainder of the Fair. Participants may pick up their entries per the release instructions in the Creative Arts calendar of events on page 3. Spoiled pumpkins will be thrown away if they become moldy.

Pumpkins can be dressed or decorated as storybook characters (Cinderella, Humpty Dumpty, Harry Potter, etc.), real characters (police officer, firefighter, nurse, etc.) or traditional Halloween characters (witch, scarecrow, Dracula, etc.). Pumpkins will be judged on originality, decorations, creativity and craftsmanship.

- 01. 2nd grade & younger
- 02. 3rd 6th grades
- 03. 7th 9th grades
- 04. 10th 12th grades

AWARDS

Ribbons will be awarded through 10th place in each class.

1st Place (in each class)	Ribbon & \$20
2nd Place (in each class)	Ribbon & \$10
3rd Place (in each class)	Ribbon & \$5
People's Choice	Rosette & \$20
BEST OF SHOW	Rosette & \$25



JR. TABLE DECORATING CONTEST Division 3641

Wednesday, September 13, 2023 Check-in: 5:15 - 5:45 p.m. (NO LATE CHECK-INS) Table Decorating: 5:45 - 6:30 p.m.

Judging Begins: 6:30 p.m. Location: Creative Arts Building - Upper Bay (Please enter through west doors)



OKLAHOMA CITY

2023 Table Decorating Contest Theme: THE PLACE TO BE IN '23

Contest requirements:

Create a tablescape with ONE place setting on a 30" round table. The design should be set for a party at your favorite destination, city, state or family-friendly party spot (Trampoline park anyone? What about axe throwing?). Decorations may incorporate centerpieces, decorative items, etc. Skillful hand craftsmanship of any element of the table setting will be given consideration in judging. Decorations may be real or artificial, but they must hold up for the entire display time. Table decorations should incorporate some aspect of the theme.

- Table decorating is limited to tabletop only props will not be allowed on the floor
- Each table setting must include a menu on a 5 x 7 card and no more than one place setting
- Table coverings should reach to floor. (Table height is 30") A standard 90" tablecloth is appropriate.

PLEASE NOTE: THIS CONTEST TAKES PLACE PRIOR TO THE FAIR!

Set-up and judging for Table Decorating Contest will be held on <u>Wednesday</u>. <u>September 13, 2023</u>. Tables will be on display in the <u>Upper Bay of the Creative Arts Building</u> for the **ENTIRE RUN OF THE FAIR!** All participants (or guardians) will be asked at check-in if they would like to collect their items Sunday, September 24 between 8 and 9 p.m., or Monday, September 25 during reclaim. ITEMS MUST BE PICKED UP BY MONDAY or items will become property of the State Fair Participants who plan to pick up items Sunday will be put on a list for date of pick up. If someone else is breaking down your exhibit, please be sure they have a signed note from you.

Judging Criteria:

Visual appeal - Tables are judged on creativity and theme continuity.

Menu - Menu should be balanced and reflect the theme of your party.

Setting and proper placement - Place setting should have proper placement and spacing of dining pieces needed for all listed menu items placed in their proper location, not including the serving plates and bowls.

AWARDS

Ribbons will be awarded through 10th place

1st Place	Rosette & \$100
2nd Place	Ribbon & \$50
3rd Place	

2023 Oklahoma State Fair



Saturday, September 23, 2023 Check-in: 9:30 - 10 a.m. (NO LATE CHECK-INS) Contest Begins: 10 a.m. Location: Creative Arts Building - Kitchen Stage

- Shawnee Mills will provide a package of pancake mix to each contestant for each class and provide the cash awards.
- The Oklahoma State Fair will provide cooking and serving utensils, 1 egg and 1 cup of milk for the contestants.
- Each contestant should bring their recipe typed on plain 8 1/2" by 11" paper and the ingredients they wish to add to the basic pancake batter to make their pancakes the best. Contestants can make up to 3 pancakes. All three pancakes must represent one recipe. For example, a chocolate-banana-peanut butter recipe could include one pancake topped with each ingredient, but all pancakes of an entry must be part of the same recipe.
- Additional ingredients must be prepared before arriving at the contest; ingredients must be ready to mix into the batter or serving. Pancakes must be cooked on medium to high heat. Please bring additional condiments for serving like butter, syrup, honey, etc.
- Each contestant has a 20-minute time limit to prepare his/her pancakes.

ONLY contestants and Fair staff will be allowed in the cooking area.

Judging Criteria:

Consideration will be given to preparation, presentation and creativity in use of the pancake mix, texture, taste and flavor.

- 01. Kindergarten 5th grade Traditional pancakes
- 02. Kindergarten 5th grade Crepe style pancakes
- 03. 6th 12th grade Traditional pancakes
- 04. 6th 12th grade Crepe style pancakes



AWARDS

Premiums provided by Shawnee Mills Ribbons will be awarded through 10th place in each class.

1st Place (each class)	Rosette & \$25
2nd Place (each class)	Ribbon & \$15
3rd Place (each class)	Ribbon & \$10
BEST OF SHOW (Combined age groups)	Rosette & \$25

KIDS' COOKIE CONTEST Division 3643

Sunday, September 24, 2023 Check-in: 1 - 1:45 p.m. (NO LATE CHECK-INS) Judging Begins: 2 p.m. Location: Creative Arts Building - Middle Bay Demonstration Stage

- Entries must not need refrigeration.
- · Cookies will be judged by KIDS, 100% on taste, texture and originality.
- Print or type recipe on plain 8 1/2" x 11" sheet of paper listing ingredients, amounts and order used, complete directions for assembly, timing, yield and any other helpful information.
- · Submit six of the prepared cookies for judging. Cookies must be made solely by the contestant.
- The 2023 first place winner will be invited to be a judge for the 2024 contest.

AWARDS

Ribbons will be awarded through 10th place in each class.

1st Place	Rosette & \$50
2nd Place	\$25
3rd Place	\$15
4th Place	\$10
5th Place	\$5



Friday, September 15, 2023 Check-in: 1:15 - 6:45 p.m. (NO LATE CHECK-INS) Judging Begins: 7 p.m. Location: Arts Annex

Anyone age 14 and older is welcome to enter. Registration will be limited to the first 30 entrants. A printed copy of the poem must be submitted at check-in. The Oklahoma State Fair retains the right to publish portions of the poems for promotional purposes. Poems may be up to 2 minutes in length. The performer will be warned at 1:50 and stopped at 2 minutes. Subject matter must be G rated with no profanity. The style may be of a rhyming or non-rhyming scheme. Order of appearance will be done through a random draw prior to competition. Audience Favorite ballots will be distributed prior to the first contestant in each class. Those voting must be present for the entire contest.

AWARDS

Ribbons will be awarded through 10th place.

BEST IN SHOW	Rosette & \$100
People's Choice	Rosette & \$50
Most Inspirational	Rosette & \$25
Most Entertaining	Rosette & \$25

GRILLED CHEESE CHAMPIONSHIPS Division 3613

Friday, September 22, 2023 Check-in: 4:45 - 5:15 p.m. (NO LATE CHECK-INS) Contest Begins: 5:30 p.m. Location: Creative Arts Building - Kitchen Stage

There's just something about bread, butter and cheese!

Each contestant will assemble, prepare and cook their sandwich on the kitchen stage. All ingredients need to be prepared in advance (washed, sliced, chopped, etc.) and competitors must provide their own pans and utensils.
Sandwiches will be judged on:

Taste: 40% Presentation: 30% Creativity: 30%

01. Traditional - White bread, butter or margarine (no flavors or infusions) and 'orange' cheese (American or cheddar)

- 02. Touch of Sweet Any bread, any cheese, sweet ingredient(s) such as fruit
- 03. The Melting Pot Any bread, any butter or margarine, any cheese PLUS additional ingredient(s)
- 04. Jr. Division All sandwiches prepared by exhibitors ages 18 and under

AWARDS

Ribbons will be awarded through 10th place in each class.

1st Place (Each Class)	Rosette & \$50
2nd Place (Each Class)	Ribbon & \$25
3rd Place (Each Class)	Ribbon & \$15

OKLAHOMA STATE FAIR Complete this form and bring with entry. All recipes become the property of the Oklahoma State Fair including publication rights.						
Exhibitor			Division:			
Contest			Class:			
Comest			Olass Place:			
Name of Recipe:						
АМТ	UNIT	UNIT INGREDIENTS				
Preparation Instructions						
Yield:						

	HOMA E FAIR					
Exhibitor			Division:			
Contest			Class:			
			Place:			
Name of Recipe:						
AMT	UNIT	INGREDIENTS				
Preparation Instructions						
Yield:						