


# JR. ARTS & CRAFTS



# '25 COMP GUIDE

# **FREE REGISTRATION:**

July 1 - August 15 Find Your Contests Inside!

okstatefair.com/competitions/creative-arts



2025 CREATIVE ARTS PROGRAM - JUNIOR ARTS & CRAFTS

MISSION STATEMENT

OKLAHOMA

STATE FAIR

Oklahoma State Fair, Inc. is a 501(c)(3) not-for-profit corporation that serves the people of Oklahoma and is dedicated to continuing the organization's heritage of education, entertainment, and economic development through the operation of the OKC Fairgrounds and the annual Oklahoma State Fair.

# R. R. ARTS DEPT.

TAKE IN WEEKENDS: EVERYTHING BUT COOKING -AUG. 23 - 24; COOKING - SEPT. 6 - 7


**NEW COOKING RULES** 

TABLE DEC. CONTEST -RECURRING EVENTS (PG. 21)

**KINDNESS FOR KIDS (PG. 17)** 

ANIMAL FACES (PG. 24)

SEASONS GREETINGS (PG. 19) CARD CONTEST



# 2025 Creative Arts Program Jr. Arts Competition Guide

#### **Table of Contents**

Click on each contest to get more information!

Oklahoma State Fair Mission Statement	Pg. 2
What's New	Pg. 3
Calendar of Events	Pg. 5
Social Media Info	Pg. 6
Creative Arts Drop-Off, Pick Up & Directions	Pg. 7
Entry Info & Department Regulations	Pg. 8
Prep Your Artwork For Display	Pg. 9
Jr. Arts Guidelines & Awards	<sup>5</sup> g. 10

#### JR. ARTS DIVISIONS: Jr. Arts Cooking (3630) ......Pg. 11 LIVE: Best Dres Jr. Arts Needlework (3631).....Pg. 12 LIVE: IT Table 1

	-
Jr. Arts Needlework (3631)	Pg. 12
Jr. Arts Ceramics (3632)	Pg. 12
Jr. Arts Young Crafts (3633)	Pg. 13
Jr. Arts Older Crafts (3634)	Pg. 14
Camp Fire & Girl Scouts (3635)	Pg. 15
Kids Helping Kids -	
Jr. Infant Crisis Center Contest (3636)	Pg. 16
Kindness for Kids -	
Project Linus Contest (3637)	Pg. 17
Youth Fine Arts (3638)	Pg. 18
Trash 2 Treasure: Recycled Crafts (3639)	Pg. 18
Christmas Card Contest (3640)	Pg. 19

DIVISIONS:
LIVE: Best Dressed Pumpkin Contest (3641)Pg. 20
LIVE: Jr. Table Decorating Contest (3642) Pg. 21
LIVE: Shawnee Mills' Pancake,
Flapjack & Griddle Cakes Contest (3643) Pg. 22
LIVE: Kids' Cookie Contest (3644)Pg. 23
LIVE: Healthy Lunches (3645)Pg. 23
LIVE: Reading Is Sweet (3646)Pg. 24
LIVE: Animal Faces (3647)Pg. 24
<b>LIVE:</b> Voice of the Fair - Poetry Contest (3526)Pg. 25
LIVE: Grilled Cheese Championships (3613)Pg. 25
Recipe TemplatePg. 26 - 27

#### **STAFF CONTACTS**

Helen Mehler Superintendent hmvol@yahoo.com 405-282-7968 Morgan Chappell Creative Programs Manager CreativePrograms@okstatefair.com 405-948-6731

# • • •

## 2025 Creative Arts Quick Reference Guide

Creative Arts registrations must be submitted online. Starting July 1, <u>CLICK HERE</u> to register.

Competition Guides Posted Online:	Sunday, June 1
Registration:	Tuesday, July 1, 9 a.m Friday, August 15
Deliver Exhibits:	Saturday, August 23, 10 a.m 4 p.m. Sunday, August 24, 11 a.m 4 p.m.
Pick Up Exhibits:	Monday, September 22, 2 - 7 p.m. Tuesday, September 23, 9 a.m 2 p.m.

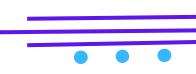
# **Creative Arts Calendar of Events**

#### Schedule for free registration: July 1 at 10 a.m. through August 15

FREE REGISTRATION MUST BE DONE ONLINE. If you do not have computer access, please go to your local library or contact your local OSU Cooperative Extension Services.

Late registration: We will no longer accept late registration, but we will have on-site registration during take-in.

**On-site registration:** August 23, from 10 a.m. to 4 p.m. and August 24, from 11 a.m. to 4 p.m. Exhibitors will be charged a \$12 fee per exhibitor (not per entry). <u>Credit or Debit cards will only be accepted.</u>



## CALENDAR

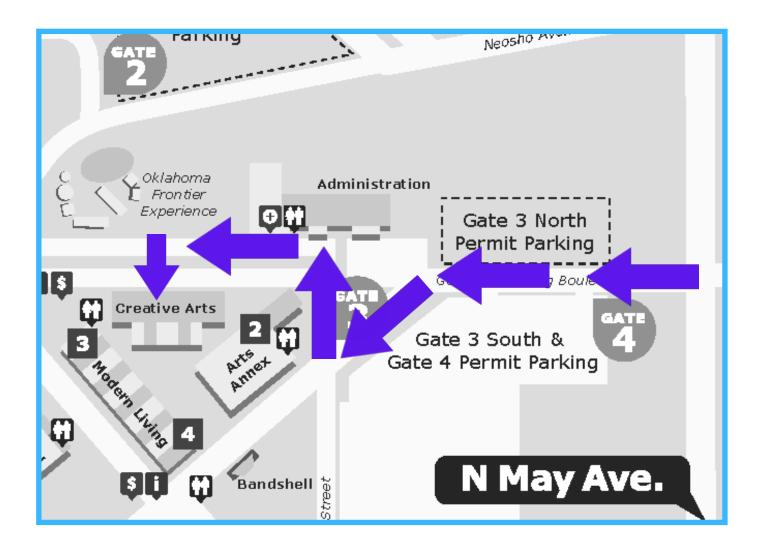
June 1	New competition guides posted online.
July 1	Online registration opens at 10 a.m.
August 15	Entry deadline for the Oklahoma State Fair Creative Arts competitions and contests. Free registrations must be received online by August 15.
August 16	We will no longer accept late online registrations, but you will be able to register on site during take-in with a fee of \$12. <u>All entries</u> will be turned in on the listed check-in days or the day of the live contest.
August 23	Entry clerks will receive <b>non-cooking</b> items at the Oklahoma Arts Building from 10 a.m. to 4 p.m. Late registration will be available to enter with a \$12 late registration fee per exhibitor done electronically.
August 24	Entry clerks will receive <b>non-cooking</b> items at the Oklahoma Arts Building from 11 a.m. to 4 p.m. Late registration will be available to enter with a \$12 late registration fee per exhibitor done electronically.
August 25 - September 10	All Creative Arts entries judged (excludes live contest entries). This is closed judging. Exhibitors are not permitted to attend. We encourage you to come to the Fair to view results. Judging results will be posted online as soon as they are available, possibly after the end of the State Fair. <b>Do not call or email to ask for results. They cannot be given out prior to posting.</b>
September 6	Entry clerks will receive <b>cooking</b> items at the Oklahoma Arts Building from 11 a.m. to 4 p.m. Late registration will be available to enter with a \$12 late registration fee per exhibitor done electronically.
September 7	Entry clerks will receive <mark>cooking</mark> items at the Oklahoma Arts Building from 11 a.m. to 4 p.m. Late registration will be available to enter with a \$12 late registration fee per exhibitor done electronically.
September 11	Oklahoma State Fair opens! The Oklahoma Arts Building will host a series of demonstrations, live contests, and special events every day of the Fair.
September 21	Last day of the Oklahoma State Fair.
September 22	Entry clerks will release exhibits upon presentation of claim check at the Oklahoma Arts Building from 2 to 7 p.m.
September 23	Entry clerks will release exhibits upon presentation of claim check at the Oklahoma Arts Building from 9 a.m. to 2 p.m. Items not picked up become property of the Oklahoma State Fair.



We know sometimes it takes all year to create something magical to enter in the Fair, or just a few days! Share your progress with us! Tag the Fair when you share your creations and ribbons by using #okstatefair!



# **Creative Arts Drop-Off & Pick Up Map & Information**



# **How To Get Here: Pre-Fair**

Our physical address is 3100 General Pershing Blvd, OKC, OK 73107.

From I-44 take the NW 10th St. eastbound exit and follow until NW 10th St. and May Ave. (2nd light). Turn right onto May Ave. Proceed to Gate 3 (1st light) and drive towards the gate. You will then enter the OKC Fairgrounds and make your way to the Oklahoma Arts Building.

# **Drop-Off Information**

Drop-off is Saturday, August 23 from 10 a.m. - 4 p.m. and Sunday, August 24 from 11 a.m. - 4 p.m, for noncooking items. Saturday, September 6 from 11 a.m. - 4 p.m. and Sunday, September 7 from 11 a.m. - 4 p.m, for cooking items. At check-in you will be given a claim check tag. PLEASE SAVE THESE as they are what you will need to pick up your item(s).

# **Pick Up Information**

Pick up is Monday, September 22 from 2 - 7 p.m. and Tuesday, September 23 from 9 a.m. - 2 p.m. Please remember to bring your claim check tag as this is how you reclaim your pieces. If you have misplaced your claim check tag, please bring a current photo ID of the exhibitor.

# **CREATIVE ARTS RULES AND REGULATIONS**

#### **ENTRY INFORMATION**

**Who Can Enter?** ONLY OKLAHOMA RESIDENTS may enter our contests. Exhibitors entering must be amateurs unless an Open (expert) Division is offered.

Who is considered an Amateur? Someone who earns less than 10% of their income from this skill. If you have taught this craft before, or currently teach, you are not considered an Amateur, but may enter in an open class, if available.

Are there any size limitations? Furniture may be no larger than 40" in any direction. All other exhibits are limited to 30" in any direction.

**How many exhibits can be entered?** ONE ENTRY PER CLASS (unless otherwise stated.) There is no limit on the total number of entries. Photography is the exception with 12 total entries allowed per exhibitor. All entries must have been completed since the final day of the previous Oklahoma State Fair.

Can I enter something I have entered in the pass? Unless otherwise specified, items can only be entered once.

What is the cost to enter? CREATIVE ARTS ENTRIES ARE FREE if registered by August 15. (Only the wine contest requires an entry fee.)

#### May I mail in my exhibit? No.

Do I need to pre-register for live contests? Yes. All registration is online and you cannot register the day of on-site.

How do I get into the Fair if I am entered in a live contest? ONLY EXHIBITORS receive FREE ENTRY AND PARKING with live contests. Family and friends will need to purchase a ticket to get in the day of the contest. Please check out our pre-sale of tickets starting in July and ending the day before the start of the Fair.

#### All entries must be the work of the exhibitor and completed since the previous Oklahoma State Fair except as noted. CREATIVE ARTS DEPARTMENT REGULATIONS

- The Oklahoma State Fair reserves the right to reject any exhibit offered if it is objectionable in any way, if it requires an excessive amount of space, or if the capacity of the department has been reached. Any contest may be cancelled for lack of entries.
- Each item turned in is completed by one person, unless otherwise noted in the competition information.
- All work must be original. Art reproduced or rendered from works of masters, from advertisements, materials from published sources, or from widely circulated photographs is not original. Al art is not allowed, unless specified by the rules.
- Your items will be handled with care, however, Oklahoma State Fair, Inc. is not responsible for items that are damaged or lost while on display
  during the Fair. If the exhibitor feels it necessary, they must purchase their own insurance at their own expense. Exhibitors MAY NOT supply their
  own display stands. Only OSF stands will be used for display.
- Each exhibit will be evaluated by qualified individuals and the decision of the judge(s) is final. All cash prizes will be paid from the awards as marked by the judges and not from ribbons that may be attached to the exhibits. Judges are instructed not to award cash prizes unless the exhibit is deemed worthy of the placing awarded. Premium payouts for the Creative Arts Department will be mailed to exhibitors after the close of the Fair.
- Within 90 days from the last day of the 2025 Oklahoma State Fair, it is the responsibility of the Payee to file, in writing, a claim for lost or incorrect awards.
- If it is ascertained that an exhibitor has made any false statement with regards to any article or exhibit, or if any exhibitor attempts to harass or interfere with the judge or judges in the performance of their duties, the exhibitor shall be excluded from competition and forfeit all premiums.
- Any protest must be made in writing and accompanied by a deposit of \$50, which will be forfeited if protest is not sustained. Said protest must state
  plainly the cause of complaint or appeal and must be filed with the Creative Programs Manager by 5 p.m. on Thursday of the closing week of the
  Fair. Judges will be encouraged to view exhibits after items have been placed on display with names. If they believe that an exhibitor is not in the
  correct skill level, that judge will be encouraged to protest the placement.
- Every effort will be made to display entries in an attractive arrangement; however, items entered for competition will be displayed through 3rd place. Other entries will be displayed only as space is available and at the discretion of the superintendents.

#### 2025 Oklahoma State Fair

# **GENERAL JR. ARTS RULES**

No piece can exceed 30" in any direction, unless stated on specific ompetition rules.

items must be created since the previous Fair. If it is proven that items were created before then, the piece will be disqualified.

# **PREP YOUR ARTWORK FOR DISPLAY**

To insure artwork is handled/hung correctly, follow these following steps.

All pieces should be mounted so they can be hung. This includes pieces drawn on paper, flat-backed canvases and pieces just in matting. If your artwork is flat or a piece of paper, attach it to a black piece of posterboard with no more than 2" border around the artwork.

Acceptable ways to hang items are to include d-ring with wire to hang, sawtooth hanger, or a soda pop tab hot/super glued to the back of your piece. Framed pieces will also be accepted.



D-ring with wire



Drawing on white paper matted & soda pop tab for hanging



Sawtooth hanger



Soda pop tab holder

For three-dimensional pieces, if there is a proper way to display, please include a note and tape to the bottom so we can display your item correctly.

# GUIDELINES & AWARDS

# **GUIDELINES**

#### Register your child by the grade they finished in the previous school year.

#### NO EXHIBIT MAY EXCEED 30" x 30" x 30"

ALL COOKING ENTRIES (except decorated cakes/cupcakes and pastry type) must be from recipes - no mixes.

Recipes must accompany food entries and be submitted on the recipe template provided at the end of the competition guide.

- **DO NOT** submit food exhibits in storage containers.
- Food items requiring refrigeration WILL NOT be accepted.
- Fresh & dried fruits & vegetables WILL NOT be accepted.
- **CANDY** Bring at least 1/2 lb.
- **CAKES** must be on heavy saran or foil-wrapped cardboard with at least 1" margin all the way around the cake.
  - Bundt cake, Angel food, fruitcake and pound cakes do not have to be iced.
  - NO cakes accepted in pans.
  - Decorated cakes may be any shape or style and ready for display.
  - · Decorated cakes/cupcakes are judged on appearance only.
- **BREADS** are to be a standard, full-size loaf on heavy saran or foil-wrapped cardboard.
- **JAMS** and **JELLIES** are to be sealed in regulation pint or other regulation jelly jar with no paraffin.
- **JEWELRY** or **BEADWORK** Attach your item to 6" x 7" white poster board with tape, pins, paperclips or brads then slip the exhibit inside a zip-closed plastic baggie.

#### **AWARDS**

(Divisions 3630, 3631, 3632, 3633)

1st place in ea. class will receive \$3; 2nd place in ea. class will receive \$2. Ribbons will be awarded through 10th place in ea. class.

A Best of Show will be awarded in each area in each age group. An overall Grand Champion will be awarded in each area.

BEST OF SHOW, Cooking (Each Division)	Rosette
BEST OF SHOW, Needlework (Each Division)	Rosette
BEST OF SHOW, Ceramics (Each Division)	Rosette
BEST OF SHOW, Crafts (Each Division)	Rosette
GRAND CHAMPION (Each Area)	Rosette

#### AWARDS

(Divisions 3638, 3639)

1st place in ea. class will receive \$3; 2nd place in ea. class will receive \$2. Ribbons will be awarded through 10th place in ea. class.

A Best of Show will be awarded in each area in each age group.

BEST OF SHOW (Each Division).....Rosette

JR. ARTS COOKING Division 3630

#### 2nd Grade & Younger

- 01. Cake any decorated, not to exceed 20" in diameter
- 02. Cake tube or Bundt
- 03. Breads, biscuits or rolls
- 04. Cupcakes decorated (submit 6)
- 05. Brownies (submit 6)

#### **3rd to 6th Grades**

- 12. Cake any decorated, not to exceed 20" in diameter
- 13. Cake tube or Bundt
- 14. Breads, biscuits or rolls
- 15. Yeast or rising breads
- 16. Fruit pie, homemade crust only
- 17. Cupcakes decorated (submit 6)

#### 7th to 9th Grades

- 27. Cake any decorated, not to exceed 20" in diameter
- 28. Cake 2 layers or more, iced
- 29. Cake tube or Bundt
- 30. Breads, biscuits or rolls
- 31. Yeast or rising breads
- 32. Fruit pie, homemade crust only

#### 10th to 12th Grades

- 43. Cake any decorated, not to exceed 20" in diameter
- 44. Cake 2 layers or more, iced
- 45. Cake tube or Bundt
- 46. Breads, biscuits or rolls
- 47. Yeast or rising breads
- 48. Fruit pie, homemade crust only

- 06. Cookies choc. chip (submit 6)
- 07. Cookies no-bake (submit 6)
- 08. Cookies peanut butter, oatmeal, cutout, etc. (submit 6)
- 09. Baked item not listed if individual serving, submit 6
- 10. Fudge (submit 6 pc.)
- 11. Candy (submit 6 pc.)

- 18. Brownies (submit 6)
- 19. Cookies choc. chip (submit 6)
- 20. Cookies no-bake (submit 6)
- 21. Cookies peanut butter, oatmeal, cutout, etc. (submit 6)
- 22. Baked item not listed if individual serving, submit 6
- 33. Cupcakes decorated (submit 6)
- 34. Brownies (submit 6)
- 35. Cookies choc. chip (submit 6)
- 36. Cookies no-bake (submit 6)
- 37. Cookies not listed (submit 6)
- Baked item not listed if individual serving, submit 6
- 49. Cupcakes decorated (submit 6)
- 50. Brownies (submit 6)
- 51. Cookies choc. chip (submit 6)
- 52. Cookies no-bake (submit 6)
- 53. Cookies not listed (submit 6)
- 54. Baked item not listed if individual serving, submit 6

flavors

23. Fudge (submit 6 pc.)

24. Candy (submit 6 pc.)

- 39. Fudge (submit 6 pc.)
- 40. Candy (submit 6 pc.)
- 41. Jelly May submit two (2) items if they are different flavors

25. Jelly - May submit two (2) items if

they are different flavors

26. Jam or preserves - May submit

two (2) items if they are different

- 42. Jam or preserves May submit two (2) items if they are different flavors
- 55. Fudge (submit 6 pc.)
- 56. Candy (submit 6 pc.)
- 57. Jelly May submit two (2) items if they are different flavors
- Jam or preserves May submit two (2) items if they are different flavors

# JR. ARTS NEEDLEWORK Division 3631

#### 2nd Grade & Younger

- 01. Embroidery, cross-stitch or needlepoint
- 02. Crocheted or knitted item
- 03. Any sewn fleece item
- 04. Latch-hook item
- 05. Stuffed toy
- 06. Pot holder sewn or woven
- 07. Apron or dress
- 08. Doll clothes
- 09. Quilt any design, pattern or size - please specify who quilted
- 10. Pillowcase handmade
- 11. Sewn item not listed

#### **3rd to 6th Grades**

- 12. Embroidery, cross-stitch or needlepoint
- 13. Crocheted or knitted item
- 14. Any sewn fleece item
- 15. Latch-hook item
- 16. Stuffed toy
- 17. Pot holder sewn or woven
- 18. Fiber felting item
- 19. Pillowcase handmade
- 20. Apron or dress
- 21. Skirt, shorts, slacks or pants
- 22. Patchwork sewing
- 23. Quilt any design, pattern or size - please specify who quilted
- 24. Decorative throw pillow
- 25. Sewn item not listed

#### 7th to 9th Grades

- 26. Embroidery, cross-stitch or needlepoint
- 27. Crocheted or knitted item
- 28. Any sewn fleece item
- 29. Latch-hook item
- 30. Stuffed toy
- 31. Pot holder sewn or woven
- 32. Fiber felting item
- 33. Pillowcase handmade
- 34. Apron or dress
- 35. Skirt, shorts, slacks or pants
- 36. Patchwork sewing
- Quilt any design, pattern or size - please specify who quilted
- 38. Decorative throw pillow
- 39. Sewn item not listed

#### 10th to 12th Grades

- 40. Embroidery, cross-stitch or needlepoint
- 41. Crocheted or knitted item
- 42. Any sewn fleece item
  - 43. Loomed article
- 44. Pillowcase handmade
- 45. Fiber felting item
- 46. Apron or simple dress
- 47. Suit style or lined dress, jacket or coat
- 48. Blouse or shirt
- 49. Skirt, shorts, slacks or pants
- 50 Patchwork sewing
- Quilt any design, pattern or size - please specify who quilted
- 52. Decorative throw pillow
- 53. Sewn item not listed

# JR. ARTS CERAMICS Division 3632

#### 2nd Grade & Younger

01. Stained bisque (name technique)
02. Underglaze (name technique)
03. Glaze (name technique)
04. Hand molded, fired clay piece
05. Ceramic item not listed

#### **3rd to 6th Grades**

- 06. Stained bisque (name technique)07. Underglaze (name technique)08. Glaze (name technique)09. Hand molded, fired clay piece
- 10. Ceramic item not listed

#### 7th to 9th Grades

- 11. Stained bisque (name technique)
- 12. Underglaze (name technique)
- 13. Glaze (name technique)
- 14. Hand molded, fired clay
- piece
- 15. Ceramic item not listed

#### 10th to 12th Grades

16. Stained bisque (name technique)

17. Underglaze (name technique)

- 18. Glaze (name technique)
- 19. Hand designed ceramic piece (name technique)
- 20. Hand molded, fired clay piece
- 21. Ceramic item not listed

# JR. ARTS YOUNG CRAFTS Division 3633

#### 2nd Grade & Younger

- 01. Hand painted plaster or resin piece
- 02. Decoupage
- 03. Any scrapbooking item
- 04. Fabric craft (flowers, etc.)
- 05. Fabric painting
- 06. Paper craft
- 07. Candle making
- 08. Any duct tape item
- 09. Leather craft
- 10. Clay flower pot craft

- 11. String art
- 12. Weaving
- 13. Any no sew fleece project
- 14. Decorative holiday item: Halloween (under 21")
- 15. Decorative holiday item: Christmas (under 21")
- 16. Decorative holiday item: Other (under 21")
- 17. Christmas tree ornament: painted
- 18. Christmas tree ornament: unpainted

- 19. Wood craft
- 20. Pinewood derby car
- 21. Handmade toy
- 22. Fashion accessories
- 23. Hand-made paper-mâché, pulp or strip technique
- 24. Collections
- 25. Small home furnishing item
- 26. Yard art/outdoor décor
- 27. Library craft (made with the Fair)
- 28. Craft item not listed

#### **3rd to 6th Grades**

- 29. Hand painted plaster or resin piece
- 30. Any scrapbooking item
- 31. Decoupage
- 32. Fabric craft (flowers, etc.)
- 33. Fabric painting
- 34. Paper craft
- 35. Candle making
- 36. Any duct tape item
- 37. Leather craft
- 38. Clay flower pot craft
- 39. String art
- 40. Weaving

- 41. Any no sew fleece project
- 42. Decorative holiday item: Halloween (under 21")
- 43. Decorative holiday item: Christmas (under 21")
- 44. Decorative holiday item: Other (under 21")
- 45. Christmas tree ornament: painted
- 46. Christmas tree ornament: unpainted
- 47. Wood craft (no kits)
- 48. Woodworking or wood burning item
- 49. Pinewood derby car

- 50. Handmade toy
- 51. Fashion accessories
- 52. Hand-made paper-mâché, pulp or strip technique
- 53. Basket weaving
- 54. Decorative painting
- 55. Collections
- 56. Small home furnishing item
- 57. Yard art/outdoor décor
- 58. Library craft (made with the Fair)
- 59. Craft item not listed



#### 7th to 9th Grades

- 01. Hand painted plaster or resin piece
- 02. Any scrapbooking item
- 03. Decoupage
- 04. Fabric craft (flowers, etc.)
- 05. Fabric painting
- 06. Paper craft
- 07. Candle making
- 08. Any duct tape item
- 09. Leather craft
- 10. Clay flower pot craft
- 11. String art
- 12. Weaving

- 13. Any no sew fleece project
- 14. Decorative holiday item: Halloween (under 21")
- 15. Decorative holiday item: Christmas (under 21")
- 16. Decorative holiday item: Other (under 21")
- 17. Christmas tree ornament: painted
- 18. Christmas tree ornament: unpainted
- 19. Wood craft (no kits)
- 20. Woodworking or wood burning item
- 21. Pinewood derby car

- 22. Handmade toy
- 23. Fashion accessories
- 24. Hand-made paper-mâché, pulp or strip technique
- 25. Basket weaving
- 26. Decorative painting
- 27. Collections
- 28. Small home furinishing item
- 29. Yard art/outdoor décor
- 30. Library craft (made with the Fair)
- 31. Craft item not listed

#### 10th to 12th Grades

- 32. Hand molded piece air or heat dried (name medium)
- 33. Polymer clay art
- 34. Hand painted plaster or resin piece
- 35. Plaster piece (no plaques)
- 36. Decoupage
- 37. Fabric craft (flowers, etc.)
- 38. Fabric painting
- 39. Paper craft
- 40. Candle making
- 41. Metal punch art
- 42. Leather craft
- 43. Clay flower pot craft
- 44. String art
- 45. Weaving

- 46. Any no sew fleece project
- 47. Decorative holiday item: Halloween (under 21")
- 48. Decorative holiday item: Christmas (under 21")
- 49. Decorative holiday item: Other (under 21")
- 50. Christmas tree ornament: painted
- 51. Christmas tree ornament: unpainted
- 52. Wood craft (no kits)
- 53. Woodworking or wood burning item
- 54. Pinewood derby car
- 55. Fashion accessories

- 56. Hand-made paper-mâché, pulp or strip technique
- 57. Beadwork
- 58. Jewelry handmade
- 59. Basket weaving
- 60. Decorative painting
- 61. Collections
- 62. Small home furnishing item
- 63. Yard art/outdoor decor
- 64. Library craft (made with the Fair)
- 65. Craft item not listed

# **CAMP FIRE & GIRL SCOUTS Division 3635**

Camp Fire and Girl Scouts club/troop exhibits must be set up on Friday, September 5 or Saturday, September 6 by appointment. Please contact the Jr. Arts & Crafts Superintendent Helen Mehler by September 5 to schedule a time. Individual members may deliver exhibits on Friday, September 5 from 10 a.m. - 5 p.m. or Saturday, September 6 from 9 - 11:30 a.m. No exhibits will be accepted after 11:30 a.m.

Regular registration deadlines apply. See pages 2 & 3 of Jr. Arts Competition Guide for registration deadlines. A Camp Fire club or Girl Scout troop may present an activity participated in during the past year, as a club or troop project. Enter with last year's age/program level.

Display Guidelines: Club or Troop displays will be limited to one activity, which may be displayed within a case 48" wide, 12" to 22" deep, and 17" high or free standing on a tri-fold board 18" tall by 48" wide. Any individual member display is to be on a tri-fld board, 18" tall by 48" wide.

Girl Scout Rules: Troop entries must be entered in leader or consultant's name. Mark all entries with troop #, multi-level group # or Juliette, leader or consultant's name, age level & city. All badges, patches, etc. must have been earned by the troop or individual displaying them. mark individual entries with member's name, age level, leader or consultant's name.

Camp Fire Rules: Club entries must be entered in leader's name. Include leader's name, club name, school, grade and program level. Individual member entries must include youth's name, grade and program level. Suggested size for Club flag is 2' x 3' and must have a casing or other means of display.

#### **GIRL SCOUTS**

- **Troop Exhibit**
- 01. Daisies
- 02. Brownies
- 03. Juniors
- 04. Cadettes
- 05. Seniors/Ambassadors

#### **Girl Scout - Uniform Vest/Sash Display**

- 06. Daisies
- 07. Brownies
- 08. Juniors
- 09. Cadettes
- 10. Seniors/Ambassadors

#### Girl Scout - Badge/Event Patch \*

- 11. Daisies
- 12. Brownies
- 13. Juniors
- 14. Cadettes
- 15. Seniors/Ambassadors

#### **Girl Scout - Journeys Take Action Project Display** \*

- 16. Daisies
- 17. Brownies
- 18. Junior
- 19. Cadettes
- 20. Seniors/Ambassadors

#### Girl Scout - Travel Display \*

- 21. Daisies
- 22. Brownies
- 23. Juniors
- 24. Cadettes
- 25. Seniors/Ambassadors

#### Girl Scout - Gold/Silver/Bronze Award \*

- 26. Junior/Bronze
- 27. Cadette/Silver
- 28. Seniors & Ambassadors/Gold

#### **CAMP FIRE**

- **Club** Exhibit
- 29. Little Stars
- 30. Starflight
- 31. Adventure
- 32. Discovery
- 33. Horizon

#### **Camp Fire - Uniform Display**

- 34. Adventure Vests
- 35. Discovery and Horizon Ceremonial Attire

#### **Camp Fire - Club Flags**

- 36. Little Stars
- 37. Starflight
- 38. Adventure
- 39. Discovery
- 40. Horizon

#### **CAMP FIRE & GIRL SCOUT - CHAMPIONSHIP AWARD**

To be eligible for the Championship Award, each Girl Scout troop or Camp Fire club must have a group display and three or more members with traditional exhibits in the Jr. Arts and Crafts Department. Leaders must submit a list of participating members at the time of the group display. This award will be presented to the troop/club who earns the highest total number of points in the Jr. Arts and Crafts Department. 1st place counts as three (3) points, 2nd place counts as two (2) points, 3rd place counts as one (1) point.

CHAMPIONSHIP AWARD ...... Championship Rosette

#### **Camp Fire - Torch Bearer \***

- 41. Discovery
- 42. Horizon

#### **Camp Fire - Crafts of Nature**

- 43. Little Stars
- 44. Starflight
- 45. Adventure
- 46. Discovery
- 47. Horizon

#### **Camp Fire - Progression in Outdoor Action** \*

Outdoor Action level must be stated: Fire Tender, High Adventure, etc.

- 48. Adventure
- 49. Discovery
- 50. Horizon

#### **Camp Fire - WoHeLo Advocacy Speak Out**

Speak out display is limited to one subject. The display must include Advocacy topic of subject

- 51. Sophomore WoHeLo Advocacy
- 52. Junior WoHeLo Advocacy
- 53. Senior WoHeLo Advocacy

#### \* - must be displayed on tri-fold board

#### 2025 Oklahoma State Fair

# KIDS HELPING KIDS -INFANT CRISIS CENTER CONTEST Division 3636

Every year, Creative Arts participants enter beautiful hand-made artwork, crafts and sewn items to be displayed during the Fair. Now, junior artisans have an opportunity to donate their exhibits to an Oklahoma organization that helps children in need.

Infant Crisis Services provides clothing along with life sustaining formula, food and diapers to babies and toddlers in time of crisis, because no baby should go hungry.

Exhibitors may enter up to three items in each class.

All items entered into this division will be displayed together during the annual Oklahoma State Fair. Selected items will then be donated to Infant Crisis Services after the Fair ends.

Award ribbons will be returned to exhibitors at the close of the Fair.

- 01. Fleece item cap/hat or throw/blanket (no larger than 60" x 60")
- 02. Any crocheted or knitted baby item (toys should not have any choking hazards such as loose button eyes, pom poms, etc. and booties should not have extra string/ribbon ties)

#### AWARDS

Ribbons will be awarded through 10th place in each class. A special charity ribbon will be awarded to each exhibitor.

BEST OF SHOW ......Rosette



#### **Organization Information:**

It is hard to imagine anything more stressful than sending your baby to bed hungry, yet it happens every day in central Oklahoma. Infant Crisis Services strives to make a difference in the life of a hungry baby. They provide formula, food, diapers, clothing and other essential items to babies during a very critical stage in a baby's development. Infant Crisis Services also serves as a link to connect families with other helping agencies and programs taht lead to self-sufficiency. They believe each individual should be treated with compassion and respect.

#### **Statistics:**

One in four Oklahoma babies go to bed hungry. 85% of brain development occurs during the first 3 years of life. There are close to 38,000 babies and toddlers living in poverty in central Oklahoma. In 2020 - 2021, Infant Crisis Services served more than 21,900 babies and toddlers. In 2020 - 2021, Infant Crisis Services gave away 8,325 bottles with 233,100 bottles of formula and 972,752 diapers.

# KINDNESS FOR KIDS-PROJECT LINUS CONTEST Division 3637

This Creative Arts contest is here to provide blankets given to children who are seriously ill, traumatized or otherwise in need through gifts of new handmade blankets and Afghans. Oklahoma kids can now create a beautiful blanket to donate to a child in need.

Exhibitors may enter up to two items per class. If you would like to enter more than two items in a particular class, please call 405-948-6731.

All items entered into this division will be displayed together during the annual Oklahoma State Fair and then donated to The Linus Project after the Fair ends. Award ribbons will be returned to exhibitors at the close of the Fair.

Blankets must be made in fabrics and colors suitable for children 0 – 18 years of age. No wool products are allowed.

- 01. Tummy Time Blankets (45" x 45")
- 02. Crib Blankets (40" x 60")
- 03. Comfort Blankets 0 5 (40" x 60")
- 04. Comfort Blankets 6 18 (63" x 87")



#### **AWARDS**

Ribbons will be awarded through 10th place in each class. A special charity ribbon will be awarded to each exhibitor.

BEST OF SHOW ......Rosette

#### **Organization Information:**

Founded in 1995, the mission of Project Linus is to provide love, a sense of security, warmth and comfort to children who are seriously ill, traumatized, or otehrwise in need through the gifts of new handmade blankets and afghans, lovingly created by volunteer "blanketeers." They also are able to provide a rewarding and fun service opportunity for interested individuals and groups in local communites, for the benefit fo children.

Website: www.projectlinus.org

# **YOUTH FINE ARTS Division 3638**

The finished overall size of artwork including any poster board border of 1" or more, frame or mat is 30" in any direction. All artwork must be ready to hang or mount. For safety, PLEASE REMOVE ALL GLASS from any frame. No art piece should weigh over 5 lbs.

#### 2nd grade & younger

- 01. Glass art
- 02. Mosaic art
- 03. Acrylic paints
- 04. Water based paint
- 05. Pencil graphite
- 06. Pencil colored
- 07. Marker (any type)
- 08. Chalk
- 09. Scratchboard
- 10. "By the numbers" project
- 11. Crayon
- 12. Sculpture (paper, wire, clay, etc.)
- 13. Finger painting
- 14. Mixed medium
- 15. Miscellaneous art

#### 3rd - 6th grades

- 16. Glass art 17. Metal art
- 18. Mosaic art
- 19. Acrylic paints
- 20. Water based paint 21. Pencil - graphite
- 22. Pencil colored
- 23. Marker (any type)
- 24. Pen and ink
- 25. Oil based paint
- 26. Charcoal
- 27. Pastels
- 28. Chalk
- 29. Scratchboard
- 30. "By the numbers" project
- 31. Crayon
- 32. Sculpture (paper, wire, clay, etc.)
- 33. Mixed medium
- 34. Miscellaneous art

#### 7th - 9th grades 35. Glass art

- 36. Metal art
- 37. Mosaic art
- 38. Acrylic paints
- 39. Water based paint
- 40. Pencil graphite
- 41 Pencil colored
- 42. Marker (any type)
- 43. Charcoal
- 44. Pen and ink
- 45. Oil based paint
- 46. Pastels
- 47. Chalk
- 48. Scratchboard
- 49. Crayon
- 50. Sculpture (paper, wire, clay, etc.)
- 51. Mixed medium
- 52. Miscellaneous art

#### 10th - 12th grades

- 53. Glass art
- 54. Metal art
- 55. Mosaic art
- 56. Acrylic paints
- 57. Water based paint
- 58. Pencil graphite
- 59. Pencil colored
- 60. Marker (any type)
- 61. Charcoal
- 62. Pen and ink
- 63. Oil based paint
- 64. Pastels
- 65. Chalk
- 66. Scratchboard
- 67. Crayon
- 68. Sculpture (paper, wire, clay, etc.)
- 69. Mixed Medium
- 70. Miscellaneous art

10th - 12th grades

19. Decorative item

20. 100% recycled

17. Jewelry/accessory

Page 18

16. Clothing

18. Usable item

- **TRASH 2 TREASURE: RECYCLED CRAFTS Division 3639**
- Entries must incorporate recycled items or use existing items in a new way.
- Entries must be at least 50% recycled (unless otherwise stated).
- Items entered in 100% recycled category must be an item transformed into something of a different use (if it started off as pants, it cannot be a pant/short).

#### **Judging criteria:**

Percentage of recycled material used - 30%

Creative use of materials - 40%

2025 Oklahoma State Fair

Practicality and durability: submissions are practical and durable - 10% Coolness factor and aesthetics: submissions are unique, interesting, and/or visually pleasing and stimulating - 20%

#### 2nd grade & younger

- 01. Clothing
- 02. Jewelry/accessory
- 03. Usable item
- 04. Decorative item
- 05. 100% recycled
- 3rd 6th grades 06. Clothing
- 07. Jewelry/accessory
- 08. Usable item
- 09. Decorative item
- 10. 100% recycled

#### 7th • 9th grades

- 11. Clothing
- 12. Jewelry/accessory
- 13. Usable item
- 14. Decorative item 15. 100% recycled

# SEASONS GREETINGS CONTEST Division 3640

The Oklahoma State Fair would like to enlist YOU to help us design the State Fair Holiday Card for a chance to have your design featured on the official 2025 Oklahoma State Fair Holiday Card. These cards will be sent to local and national businesses as well as personal friends of the Fair. The design chosen will either be printed on the cards and/ or sent electronically. On the back of the card, the designer's name and age will be listed. Children will enter in their age divisions – 2nd grade & younger, 3rd – 6th grades, 7th – 9th grades, 10th – 12th grades. Oklahoma State Fair judges will judge the card and select the winners. A separate committee will choose the artwork that will be used for the holiday card from all submitted designs.

Each Holiday Card must be created on a plain, white piece of copy paper (8" x 11.5") and created horizontally. Artwork must be original and hand-drawn. No digital artwork will be accepted. The subject of your artwork must be Oklahoma State Fair related, with a holiday twist. Examples include Ferris Wheels, carnival rides, food, animals, etc. Just draw your favorite thing about the Oklahoma State Fair but make it holiday!

Contestants can submit their original artwork in two separate ways.

First, entries can be received by mail between July 3 and August 20. Items received later than August 20 will not be accepted. The artwork must be received flat with no folds and include a separate sheet of paper which includes the artist's name, entry number of submission from registration and contact information that matches the registration. Items cannot be dropped off and must be received in the mail.

Second, entries can also be dropped off during Creative Arts Take-In on either Saturday, August 23 from 10 a.m. to 4 p.m. or Sunday, August 24 from 11 a.m. to 4 p.m. in the Oklahoma Arts Building.

Once submitted, artwork becomes the property of the Oklahoma State Fair and will not be returned to the artists. Oklahoma State Fair reserves the right to modify the art as seen fit for use. Winners will be announced no later than September 3rd.

- 01. 2nd grade & younger
- 02. 3rd 6th grades
- 03. 7th 9th grades
- 04. 10th 12th grades

Mail entries to: Oklahoma State Fair ATTN: Morgan Chappell 3001 General Pershing Blvd Oklahoma City, OK 73107

#### AWARDS

Ribbons will be awarded through 10th place in each class.

1st Place (in each class) ...... Ribbon & \$10

BEST OF SHOW...... Rosette, two (2) Season Passes to the 2025 Oklahoma State Fair & \$50

Season Greetings Card Winner..... Rosette, two (2) Season Passes to the 2025 Oklahoma State Fair & \$50



Thursday, September 11, 2025 Check-in: 3:30 - 4 p.m. (NO LATE CHECK-INS) Judging Begins: 4:30 p.m. Location: Oklahoma Arts Building - Lower Bay

Contestants are asked to decorate/carve ARTIFICIAL pumpkins for this event. Real pumpkins WILL NOT be accepted. One entry per contestant.

Pumpkins will remain on display for the remainder of the Fair. Participants may pick up their entries per the release instructions in the Creative Arts calendar of events.

Pumpkins can be dressed or decorated as storybook characters (Cinderella, Humpty Dumpty, Harry Potter, etc.), real characters (police officer, firefighter, nurse, etc.) or traditional Halloween characters (witch, scarecrow, Dracula, etc.). Pumpkins will be judged on originality, decorations, creativity and craftsmanship.

- 01. 2nd grade & younger
- 02. 3rd 6th grades
- 03. 7th 9th grades
- 04. 10th 12th grades

#### **AWARDS**

Ribbons will be awarded through 10th place in each class.

1st Place (in each class)	Ribbon & \$20
2nd Place (in each class)	Ribbon & \$10
3rd Place (in each class)	Ribbon & \$5
People's Choice	Rosette & \$20
BEST DRESSED PUMPKIN	Rosette & \$25



# JR. TABLE DECORATING CONTEST Division 3642

#### Wednesday, September 10, 2025

Check-in: 5:15 - 5:45 p.m. (NO LATE CHECK-INS) Table Decorating: 5:45 - 6:30 p.m. Judging Begins: 6:30 p.m. Location: Oklahoma Arts Building - Upper Bay (Please enter through west doors)



#### OKLAHOMA CITY

#### 2025 Table Decorating Contest Theme: Recurring Events

#### **Registration opens August 1.**

#### **Contest requirements:**

Create a tablescape with ONE place setting on a 30" round table. The design should be set for a party for a recurring event in your life that is not a birthday or major holiday. What kind of event should you set a party for? There's so many! Examples are work meetings, doctor/dentist visit, sporting game, concert, back to school - the list can go on and on! Just make sure the recurring event is family-friendly. Decorations may incorporate centerpieces, decorative items, etc. Skillful hand craftsmanship of any element of the table setting will be given consideration in judging. Decorations may be real or artificial, but they must hold up for the entire display time. Table decorations should incorporate some aspect of the theme.

- Table decorating is limited to tabletop only props will not be allowed on the floor
- Each table setting must include a menu on a 5 x 7 card and no more than one place setting with the proper utensils for items listed on the menu.
- Table coverings should reach to floor. (Table height is 30") A standard 90" tablecloth is appropriate.
- Decorations must be placed on the table and cannot exceed 30" in height.

#### PLEASE NOTE: THIS CONTEST TAKES PLACE PRIOR TO THE FAIR!

Set-up and judging for Table Decorating Contest will be held on <u>Wednesday</u>, <u>September 10, 2025</u>. Tables will be on display in the <u>Upper Bay of the Oklahoma Arts Building</u> for the **ENTIRE RUN OF THE FAIR!** All participants (or guardians) will be asked at check-in if they would like to collect their items Sunday, September 21 between 8 and 9 p.m., or Monday, September 22 during reclaim. ITEMS MUST BE PICKED UP BY MONDAY or items will become property of the State Fair Participants who plan to pick up items Sunday will be put on a list for date of pick up. If someone else is breaking down your exhibit, please be sure they have a signed note from you.

#### **Judging Criteria:**

Visual appeal - Tables are judged on creativity and theme continuity.

Menu - Menu should be balanced and reflect the theme of your party.

Setting and proper placement - Place setting should have proper placement and spacing of dining pieces needed for all listed menu items placed in their proper location, not including the serving plates and bowls.

#### **AWARDS**

Ribbons will be awarded through 10th place

1st Place	Rosette & \$100
2nd Place	Ribbon & \$50
3rd Place	Ribbon & \$25

#### 2025 Oklahoma State Fair



Saturday, September 20, 2025 Check-in: 9:30 - 10 a.m. (NO LATE CHECK-INS) Contest Begins: 10 a.m. Location: Oklahoma Arts Building - Kitchen Stage

- Shawnee Mills will provide a package of pancake mix to each contestant for each class and provide the cash awards.
- The Oklahoma State Fair will provide cooking and serving utensils, 1 egg and 1 cup of milk for the contestants.
- Each contestant should bring their recipe typed on plain 8 1/2" by 11" paper and the ingredients they wish to add to the basic pancake batter to make their pancakes the best. Contestants can make up to 3 pancakes. All three pancakes must represent one recipe. For example, a chocolate-banana-peanut butter recipe could include one pancake topped with each ingredient, but all pancakes of an entry must be part of the same recipe.
- Additional ingredients must be prepared before arriving at the contest; ingredients must be ready to mix into the batter or serving. Pancakes must be cooked on medium to high heat. Please bring additional condiments for serving like butter, syrup, honey, etc.
- Each contestant has a 20-minute time limit to prepare his/her pancakes.

#### ONLY contestants and Fair staff will be allowed in the cooking area.

#### **Judging Criteria:**

Consideration will be given to preparation, presentation and creativity in use of the pancake mix, texture, taste and flavor.

- 01. Kindergarten 5th grade Traditional pancakes
- 02. Kindergarten 5th grade Crepe style pancakes
- 03. 6th 12th grade Traditional pancakes
- 04. 6th 12th grade Crepe style pancakes



#### **AWARDS**

Premiums provided by Shawnee Mills Ribbons will be awarded through 10th place in each class.

1st Place (each class)	Rosette & \$25
2nd Place (each class)	Ribbon & \$15
3rd Place (each class)	Ribbon & \$10
BEST OF SHOW (Combined age groups)	Rosette & \$25

# KIDS' COOKIE CONTEST Division 3644

#### Sunday, September 21, 2025 Check-in: 1 - 1:45 p.m. (NO LATE CHECK-INS) Judging Begins: 2 p.m. Location: Oklahoma Arts Building - Middle Bay Demonstration Stage

- Entries must not need refrigeration.
- · Cookies will be judged by KIDS, 100% on taste, texture and originality.
- Print or type recipe on plain 8 1/2" x 11" sheet of paper listing ingredients, amounts and order used, complete directions for assembly, timing, yield and any other helpful information.
- Submit six of the prepared cookies for judging. Cookies must be made solely by the contestant.
- The 2025 first place winner will be invited to be a judge for the 2026 contest.

#### AWARDS

Ribbons will be awarded through 10th place in each class.

1st Place	Rosette & \$50
2nd Place	\$25
3rd Place	\$15
4th Place	\$10
5th Place	\$5

# HEALTHY LUNCHES Division 3645

Tuesday, September 16, 2025 Check-in: 5:15 - 5:45 p.m. (NO LATE CHECK-INS) Judging Begins: 6 p.m. Location: Oklahoma Arts Building - Middle Bay Demonstration Stage

Express your creativity with your school lunch! Pack your favorite nutritional lunch you would bring to school! Each lunch should contain 4 – 6 items in it and beverages are not required, since school lunch milk is available. Some items can be store-bought, but half of the items must be made at home. Be creative! Make some spinach muffins! Add zucchini to your brownies! Crinkle cut your carrots! Go for it!

Each contestant must bring a written out list of items that are in the box for the judge.

#### AWARDS

Ribbons will be awarded through 10th place

1st Place	Rosette & \$25
2nd Place	. Ribbon & \$15
3rd Place	. Ribbon & \$10

# READING IS SWEET Division 3646

Sunday, September 14, 2025 Check-in: 5:15 - 5:45 p.m. (NO LATE CHECK-INS) Judging Begins: 6 p.m. Location: Oklahoma Arts Building - Middle Bay Demonstration Stage

Do you have a book or a favorite character you have always wanted to make a treat for? Is there book art that had made you want to decorate a cookie or a cake? This is the contest for you! Be creative and make something you think would be in the book, or a treat your favorite character would enjoy.

Contestants will need to include a short written description listing your favorite book and why you made the item. Recipe must also be included. All decorations must be edible.

#### **AWARDS**

Ribbons will be awarded through 10th place

1st Place	Rosette & \$25
2nd Place	Ribbon & \$15
3rd Place	Ribbon & \$10



Saturday, September 20, 2025 Check-in: 6:15 - 6:45 p.m. (NO LATE CHECK-INS) Judging Begins: 7 p.m. Location: Oklahoma Arts Building - Middle Bay Demonstration Stage

Roaring into the Oklahoma State Fair for 2025! Join us in creating an animal face cake for your favorite beast. Get creative! Everything used on the cake must be edible. Cake must be a single-layer 9 in cake. Bring with you a small (50 - 100 word) paragraph on why you chose this animal!

#### AWARDS

Ribbons will be awarded through 10th place

1st Place	Rosette & \$25
2nd Place	Ribbon & \$15
3rd Place	Ribbon & \$10

Friday, September 12, 2025 Check-in: 1:15 - 6:45 p.m. (NO LATE CHECK-INS) Judging Begins: 7 p.m. Location: Arts Annex

Anyone age 14 and older is welcome to enter. Registration will be limited to the first 30 entrants. A printed copy of the poem must be submitted at check-in. The Oklahoma State Fair retains the right to publish portions of the poems for promotional purposes. Poems may be up to 2 minutes in length. The performer will be warned at 1:50 and stopped at 2 minutes. Subject matter must be G rated with no profanity. The style may be of a rhyming or non-rhyming scheme. Order of appearance will be done through a random draw prior to competition. Audience Favorite ballots will be distributed prior to the first contestant in each class. Those voting must be present for the entire contest.

#### **AWARDS**

Ribbons will be awarded through 10th place.

BEST IN SHOW	Rosette & \$100
People's Choice	
Most Inspirational	
Most Entertaining	

# GRILLED CHEESE CHAMPIONSHIPS Division 3613

Friday, September 19, 2025 Check-in: 4:45 - 5:15 p.m. (NO LATE CHECK-INS) Contest Begins: 5:30 p.m. Location: Oklahoma Arts Building - Kitchen Stage

There's just something about bread, butter and cheese!

• Each contestant will assemble, prepare and cook their sandwich on the kitchen stage. All ingredients need to be prepared in advance (washed, sliced, chopped, etc.) and competitors must provide their own pans and utensils.

• Sandwiches will be judged on:

Taste: 40% Presentation: 30% Creativity: 30%

- 01. Traditional White bread, butter or margarine (no flavors or infusions) and 'orange' cheese (American or cheddar)
- 02. Touch of Sweet Any bread, any cheese, sweet ingredient(s) such as fruit
- 03. The Melting Pot Any bread, any butter or margarine, any cheese PLUS additional ingredient(s)
- 04. Jr. Division All sandwiches prepared by exhibitors ages 18 and under

AWARDS

Ribbons will be awarded through 10th place in each class.

1st Place (Each Class)	Rosette & \$50
2nd Place (Each Class)	Ribbon & \$25
3rd Place (Each Class)	Ribbon & \$15
2025 Oklahoma State Fair	

<b>OKLAHOMA</b> <b>STATE FAIR</b> Complete this form and bring with entry. All recipes become the property of the Oklahoma State Fair including publication rights.					
Exhibitor			Division:		
Contest			Class:		
Comest			Olass Place:		
Name of <b>F</b>	Name of Recipe:				
АМТ	UNIT	INGREDIENTS			
		Preparation Instructions			
Yield:					

OKILAHOMA STATE FAIR					
Exhibitor			Division:		
Contest			Class:		
			Place:		
Name of F	Name of Recipe:				
AMT	UNIT	INGREDIENTS			
		Preparation Instructions			
Yield:					